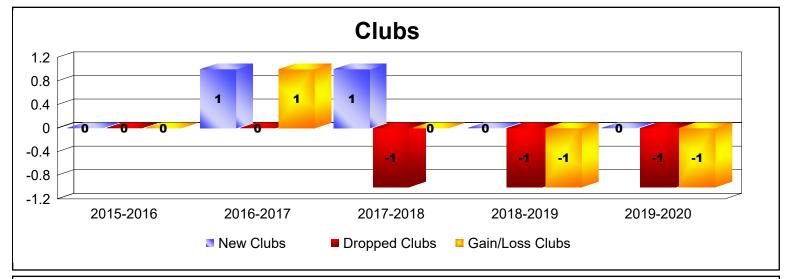
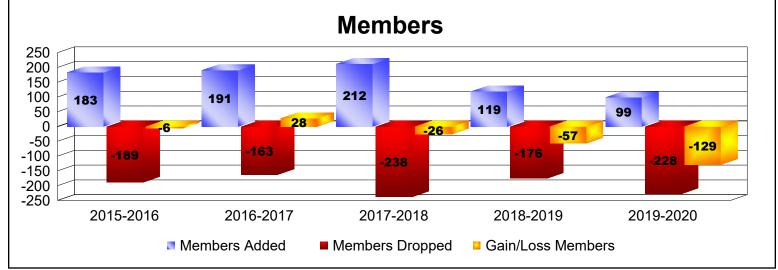
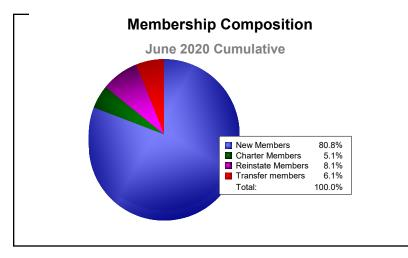
District 1 D

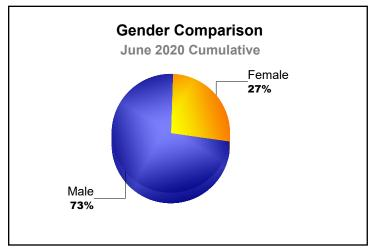
As of June 2020 Cumulative

Year	New Clubs	Dropped Clubs	Gain/ Loss Clubs	New Members	Charter Members	Reinstate Members	Transfer Members	Total Member Added	Total Members Dropped	Gain/ Loss Members
2015-2016	0	0	0	171	3	6	3	183	-189	-6
2016-2017	1	0	1	150	23	7	11	191	-163	28
2017-2018	1	-1	0	173	30	1	8	212	-238	-26
2018-2019	0	-1	-1	99	2	6	12	119	-176	-57
2019-2020	0	-1	-1	80	5	8	6	99	-228	-129
Average	0	-1	0	135	13	6	8	161	-199	-38









MBR0065 Page 1 of 1 7/7/2020 3:39:11AM